# SIEMENS

## **Product data sheet**

### 3LD2003-0TK53



EMERG. STOP SWITCH 3-POLE IU=16, P/AC-23A AT 400V=7.5KW FRONT MOUNTING FOUR-HOLE MOUNTING ROTARY ACTUATOR RED/YELLOW (EMERG. STOP)

Similar to image

General technical details:		
product brand name		SENTRON
product designation		main and EMERGENCY-OFF switches
Type from device		fixed mounting
Design of the operating mechanism		rotary actuator, red/yellow
Protection class IP		IP65
Number of poles		3
Acceptability for application		
switch disconnector		Yes
main switch		Yes
safety cut-out switch		Yes
emergency stop switch		Yes
maintenance/repair switch		Yes
Product equipment / interlock		Yes
Type of the driving mechanism / motor drive		No
Product extension / optional		
motor drive		No
voltage trigger		No
Ambient temperature / during operating	°C	-25 +55

Insulation voltage / rated value	V	690
Impulse voltage resistance / rated value	V	6,000
Active power loss / per conductor / typical	W	0.5
Mechanical operating cycles as operating time / of the main contacts / typical		100,000
Protection against electrical shock	_	finger-safe
Item designation / according to DIN EN 61346-2		S
Item designation / according to DIN 40719 extendable after IEC 204-2 / according to IEC 750		S

Main circuit:

Continuous current / rated value	А	16
Operating current / at AC-21 / rated value	А	16
Short-time current resistance (Icw) / at 690 V / limited to 1 s / rated value	A	340
Operating frequency	Hz	50 60
Operating voltage / at 50/60 Hz / for AC / rated value	V	690
Service power / at AC-3		
• at 400 V / rated value	kW	5.5
• at 690 V / rated value	kW	5.5
Service power / at AC-23 A		
• at 400 V / rated value	kW	7.5
• at 690 V / rated value	kW	7.5
Operating cycles / maximum	1/h	50

Auxiliary circuit:		
Number of NC contacts / for auxiliary contacts		0
Number of NO contacts / for auxiliary contacts		0
Number of changeover contacts / for auxiliary contacts		0
Continuous current / of the auxiliary contact / rated value	А	10
Operating voltage / of the auxiliary contacts / for AC / maximum	V	500
Insulation voltage / of the auxiliary switch / rated value	V	500

Short-circuit:		
Design of the fuse link / for short-circuit protection of the main circuit / necessary	fuse gL/gG: 20 A	
Design of the fuse link / for short-circuit protection of the auxiliary switch / required	fuse gL/gG: 10 A	

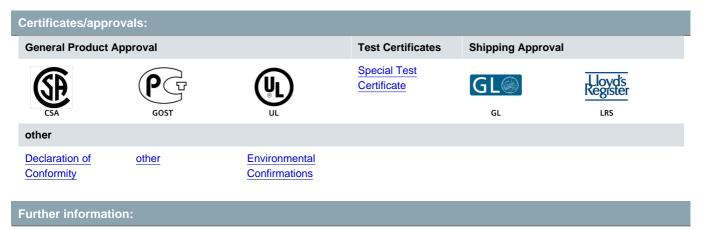
Installation/mounting/dimensions:		
Type of mounting	front mounting	
front mounting	Yes	
<ul> <li>front mounting with central fixation</li> </ul>	No	

<ul> <li>front mounting with 4-hole fixation</li> </ul>		Yes
series installation		Yes
Rail installation		No
Width	mm	67
Height	mm	84
Depth	mm	92.5

Connection type:	
Design of the electrical connection / for main current circuit	connection terminals
Design of the electrical connection / for auxiliary contact	connection terminals
Type of the connectable conductor cross-section / for main contacts	
<ul> <li>finely stranded / with conductor end processing</li> </ul>	4 mm <sup>2</sup>
Type of connectable conductor cross section / for auxiliary contacts	
• solid	2x (0.75 to 2.5 mm2), 1x 4 mm2
<ul> <li>finely stranded / with conductor end processing</li> </ul>	2x (0.75 1.5 mm2), 1x 2.5 mm2
• stranded	2x (0.75 2.5 mm2), 1x 4 mm2

# Certificates/approvals:

Certificates/approvals:		
Verification of suitability		CSA / UL / CCC / GL / LRS / DNV / PRS
Conductor cross section that can be connected / for main contacts / solid / minimum	mm²	1
Conductor cross section that can be connected / for main contacts / solid / maximum	mm²	6
Conductor cross section that can be connected / for main contacts / stranded / minimum	mm²	1
Conductor cross section that can be connected / for main contacts / stranded / maximum	mm²	6
Conductor cross section that can be connected / for main contacts / stranded wire / with conductor end processing / maximum	mm²	4
Conductor cross-section that can be connected / for auxiliary contact / solid / minimum	mm²	0.75
Conductor cross-section that can be connected / for auxiliary contact / solid / maximum	mm²	4
Conductor cross-section that can be connected / for auxiliary contact / finely stranded / with conductor end processing / minimum	mm²	0.75
Conductor cross-section that can be connected / for auxiliary contact / finely stranded / with conductor end processing / maximum	mm²	2.5
Conductor cross section that can be connected / for auxiliary contacts / stranded / min.	mm²	0.75
Conductor cross section that can be connected / for auxiliary contacts / stranded / max.	mm²	4



Information- and Downloadcenter (Catalogs, Brochures,...) http://www.siemens.com/lowvoltage/catalogs

### Industry Mall (Online ordering system)

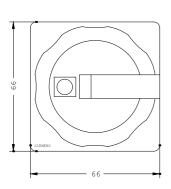
http://www.siemens.com/lowvoltage/mall

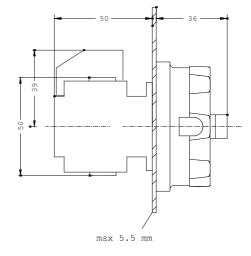
Service&Support (Manuals, Certificates, Characteristics, FAQs,...) http://support.automation.siemens.com/WW/view/en/3LD2003-0TK53/all

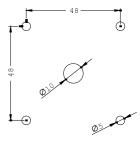
Image database (product images, 2D dimension drawings, 3D models, device circuit diagrams, ...) http://www.automation.siemens.com/bilddb/cax\_en.aspx?mlfb=3LD2003-0TK53

#### CAx-Online-Generator

http://www.siemens.com/cax







last change:

Mar 18, 2013