SIEMENS

Product data sheet 3RV2011-0BA10



CIRCUIT-BREAKER SZ S00, FOR MOTOR PROTECTION, CLASS 10, A-REL. 0.14...0.2A, N-RELEASE2.6A, SCREW CONNECTION, STANDARD SW. CAPACITY

General technical data:		
product brand name		SIRIUS
product designation		3RV2 circuit breaker
Size of the circuit-breaker		S00
Number of poles / for main current circuit		3
Product function		
 removable terminal for auxiliary and control circuit 		No
overload protection		Yes
phase disturbance recognition		Yes
short-circuit to earth recognition		No
Product component		
auxiliary switch		No
undervoltage release mechanism		No
• trip indicator		No
Product extension		
auxiliary switch		Yes
optional / motor drive		No
Impulse voltage resistance / rated value	kV	6
Protection class IP / on the front		IP20
Protection against electrical shock		finger-safe

Installation altitude / at a height over sea level / maximum	m	2,000
Resistance against shock		25g / 11 ms
Ambient temperature		
during transport	°C	-50 +80
during storage	°C	-50 +80
during operating	°C	-20 +60
Active power loss / total / typical	W	5.3
Main circuit:		
Operating voltage / rated value	V	690
Service power / at AC-3		
• at 400 V / rated value	W	60
• at 500 V / rated value	W	60
• at 690 V / rated value	W	90
Operational current / at AC-3 / at 400 V / rated value	Α	0.2
Mechanical operating cycles as operating time / of the main contacts / typical		100,000
Frequency of operation / at AC-3 / according to IEC 60947-6-2	1/h	15
Auxiliary circuit:		
Number of changeover contacts / for auxiliary contacts		0
Mechanical operating cycles as operating time / of the auxiliary contacts / typical		100,000
Protection function:		
Trip class		CLASS 10
Adjustable response current / of the current-dependent overload release	Α	0.14 0.2
Breaking capacity limit short-circuit current (Icu)		
• at 400 V / rated value	Α	100,000
• at 500 V / rated value	Α	100,000
• at 690 V / rated value	А	100,000
Safety:		
Proportion of dangerous failures		
 with high demand rate / according to SN 31920 	%	40
with low demand rate / according to SN 31920	%	40
Failure rate (FIT value) / with low demand rate / according to SN 31920	FIT	50
B10 value / with high demand rate / according to SN 31920		50,000
T1 value / for proof test interval or service life / according to IEC 61508	а	10

Installation/mounting/dimensions:			
Type of mounting		screw and snap-on mounting onto 35 mm standard mounting rail according to DIN EN 60715	
mounting position		any	
Depth	mm	96	
Height	mm	97	
Width	mm	45	

Connections:			
Arrangement of electrical connectors / for main current circuit	Top and bottom		
Design of the electrical connection			
for main current circuit	screw-type terminals		
Type of the connectable conductor cross-section			
• for main contacts			
• solid	2x (0.75 2.5 mm²), 2x 4 mm²		
• finely stranded			
 with conductor end processing 	2x (0.5 1.5 mm²), 2x (0.75 2.5 mm²)		
• for AWG conductors / for main contacts	2x (18 14), 2x 12		

Certificates/approvals:

General Product Approval	Declaration of Conformity	Test Certificates
--------------------------	---------------------------	-------------------











Shipping Approval













Shipping Approval

other







other

Further information:

Information- and Downloadcenter (Catalogs, Brochures,...)

http://www.siemens.com/industrial-controls/catalogs

Industry Mall (Online ordering system)

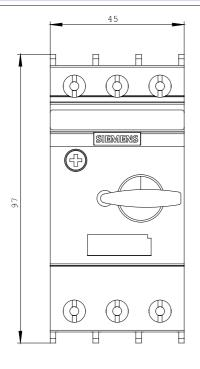
http://www.siemens.com/industrial-controls/mall

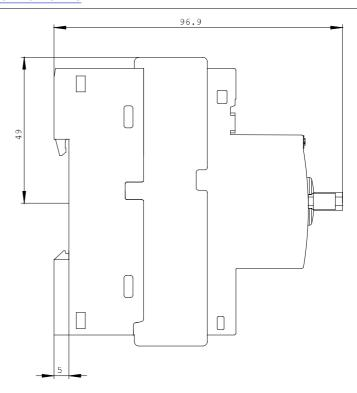
Cax online generator:

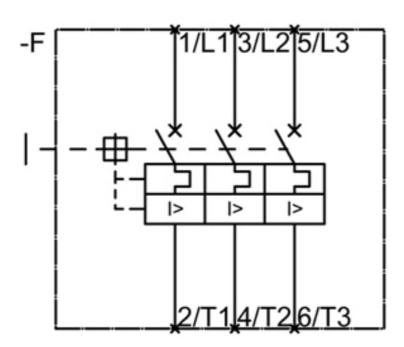
http://www.siemens.com/cax

 $Image\ database\ (product\ images,\ 2D\ dimension\ drawings,\ 3D\ models,\ device\ circuit\ diagrams,\ ...)$

http://www.automation.siemens.com/bilddb/cax_en.aspx?mlfb=3RV2011-0BA10







last change: Jul 1, 2013